# Intermediate Sanctions for Juvenile Offenders: A Utah Juvenile Court Case Study

Michael R Phillips, MPA<sup>1</sup>; Marie A Cecchini, MS<sup>2</sup>; John H. Wolfe, MS<sup>2</sup>; Robert Graves, MS<sup>2</sup>



<sup>1</sup> Utah Juvenile Court Administration (Retired), 635 South Mountain Road, Fruit Heights, UT 84037 <sup>2</sup> Foundation for Advancements in Science and Education, 4801 Wilshire Boulevard, Suite 215, Los Angeles, CA 90010 Utah Fourth District Juvenile Court: New Intermediate Sanctions Model— Impact of the Narconon<sup>™</sup> NewLife Program on High-Rate Juvenile Offenders

# **SUMMARY:**

In an effort to reduce juvenile recidivism – the return to criminal behavior after leaving the juvenile court – authorities in Utah adopted a new statewide intermediate sanction system in which each district could choose a treatment component. Noting the high rate of substance abuse among juvenile offenders, the Fourth District Juvenile Court chose to implement the Narconon drug rehabilitation program through a Utah licensed not-for-profit called NewLife, integrating it within court-directed probation services.

The Narconon program, an outpatient service based on secular materials developed by L. Ron Hubbard, consists of a series of modules to address physical aspects of substance abuse as well as underlying social and life skills that may be deficient in young abusers. Participants complete a detoxification program designed to eliminate drug cravings by improving nutritional status and reducing body stores of drug residues. The detoxification regimen includes exercise, sauna and vitamin-mineral supplementation. The Narconon program also includes self-paced training in study habits and communication (oral and written). Additional training materials address the subjects of moral and ethical standards, how to set and achieve goals, and personal responsibility.

This program was implemented in partnership with court officials and probation officers in the Fourth District Juvenile Court, in the context of implementing new juvenile sentencing guidelines for State Supervision. The court hoped to reduce the rate at which these youths penetrated deeper into the justice system, and to achieve a reduction in placement costs.

It should be noted that the District had saved "the worst of the worst" for this trial program (knowing in advance it was coming several months prior to its implementation). More than half were candidates for confinement or community placement (removal from their homes) rather than state supervision, the new sentencing guideline's last-chance sanction.

This tracking report examines the extent to which the court's goals were achieved. It does not attempt to identify or explore positive or negative factors outside of the Narconon program that might have contributed to the outcome.

Participants in the Narconon program, whether they completed the program or not, showed a 77.7 percent reduction in criminal activity. Program completion intensified the desired change of behavior. Seventy-four of the 100 juveniles completed the intervention. Of these, 63.5 percent remained completely misdemeanor and felony free for the remainder of their juvenile history. Based on a combined analysis of juvenile and adult records, 32.4 percent retained this crime-free state for four years post-treatment.

A placement analysis revealed that the goal of reducing placement and related costs was also achieved. The success of this partnership suggests new possibilities for treatment and intervention and for reducing costs associated with juvenile crime.

# **BACKGROUND:**

Rehabilitation of high risk, chronically offending juveniles poses significant challenges for the criminal justice system. Identification of the chronic offender is generally ascribed to the research work of Wolfgang, et al in their 1972 study, *Delinquency in a Birth Cohort*. Chronic recidivists constitute only 6-8 percent of youth in a given age group, yet account for approximately 50 percent of the crime of that group. Arrests and court appearances do little to

deter chronic offenders. Punishment does not deter the chronic offender. The more severe the sanction the more likely the chronic offender will recidivate.

Substance abuse is a common thread in juvenile crime and has been shown to amplify the extent of criminal activity. States are incorporating a variety of treatment interventions to address drug-related crime and to relieve the financial burden of substance abuse on the criminal justice system<sup>i</sup>.

Treatment results for juveniles, however, have been disappointing. The first national study of substance abuse treatment outcomes (1,799 persons from 99 drug treatment facilities) reports a 13 percent increase in adolescent alcohol abuse and a 202 percent increase in adolescent crack use following treatment. The rate of adolescent driving under the influence (DUI), driving while intoxicated (DWI) and selling of drugs increased after treatment as well<sup>ii</sup>.

While the study did not explore the causes of these low success rates, it is evident that new approaches are needed for this population. Lipsey found that useful treatments not only address substance abuse (found in the majority of cases), but also must handle antisocial behavior<sup>iii</sup>.

## The Situation in Utah

In 2001, Columbia University conducted a national survey, known as the "Shoveling Up" study, for the National Center on Addiction and Substance Abuse. It brought disturbing news for Utah, finding that 11.7 percent of Utah's total 1998 state budget was spent on 'shoveling up' after the impact of addiction and substance abuse<sup>iv</sup>.

Of these expenditures—which totaled more than \$500,000,000—very little went to prevention or treatment. This analysis did not take into account the devastating social and personal costs of addiction, on which effective programs could have considerable impact. As the authors of the "Shoveling Up" report noted, the situation in Utah mirrored a national problem:

"This report is the first comprehensive analysis of how much substance abuse and addiction cost each state budget. This unprecedented analysis shows that states spent a stunning \$81.3 billion in 1998 to deal with this issue—13.1 percent of their budgets. Even more striking is that of every dollar states spent on substance abuse, 96 cents went to shovel up the wreckage in state programs and only four cents went to prevent and treat the problem."

In 1994 Phillips, deputy court administrator of the Utah Juvenile Court, conducted a study that looked into criminal recidivism of 187 juvenile chronic offenders sentenced to Utah's Juvenile Secure Facilities. These youth had failed all previous probation, community placement and treatment interventions and been sentenced to secure facilities (Utah's highest juvenile sanction).

Almost all these youth had received drug treatment interventions. Each youth was tracked for 3 years into the adult criminal justice system and the findings analyzed. Ninety percent had involvement in the criminal justice system as adults with almost 67 percent having at least one felony conviction. Fifty-seven percent were found serving a sentence in Utah prison. Another 10 percent had a felony conviction with probation or jail, another 11 percent had a misdemeanor conviction. An additional 9 percent were arrested in Utah and 3% had out-of-state arrests. Eleven percent could not be located.

Costs of attempted rehabilitation of these offenders within the juvenile system had amounted to almost \$20 million, or roughly \$107,000 per individual. This investment was viewed as a dismal failure by policy leaders.

### Early Intervention Mandate

"The key, unanswered question is whether prompt and more effective early intervention would stop high rate delinquents from becoming high rate criminals at a time when their offenses were not yet too serious. Perhaps early and swift though not necessarily severe sanctions could deter some budding hoodlums, but we have no evidence of that as yet."

## James Q. Wilson, Criminologist

The Utah legislature took action. In 1997 they created new juvenile sentencing guidelines coupled with a new probation sanction entitled, state supervision – *An Early Intervention Mandate: The Juvenile Sentencing Guidelines and Intermediate Sanction in Utah.* The new guidelines called for earlier sentencing to probation and created state supervision as an intermediate sanction, in the form of intensive supervision and services enhancement between regular probation and removal from the home to a community placement. They also requested that each district implement treatment interventions and provided funding for them to do so.

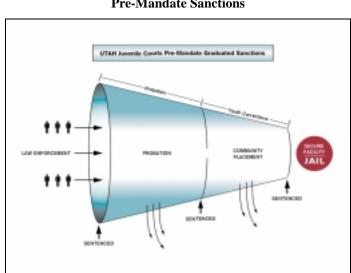
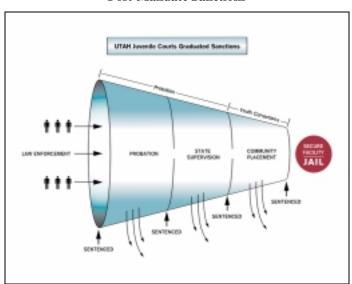


FIGURE 1 Pre-Mandate Sanctions

FIGURE 2 Post-Mandate Sanctions



It was envisioned that this sanction would consist of locally created intensive service programs that would largely be in-home efforts, with short-term community placements provided as needed. Juvenile Court would have primary responsibility as the case manager and provider of services. Specifically, the court would contact offenders at least five times weekly, increase outside-of-office contacts, provide programming during after school hours, increase substance abuse testing and treatment, develop alternative school programming, expand community service work crews, increase family participation in supervision and counseling, expand electronic monitoring statewide and construct a written correction plan outlining specific measurable goals for each offender<sup>v</sup>.

## **Evaluations**

Two statewide evaluations of the Utah Early Intervention Mandate have been initiated. One of these has been completed. In September 2001 the Final Report of *Impact of An Early Intervention Mandate: The Juvenile Sentencing Guidelines and Intermediate Sanctions in Utah*<sup>vi</sup> was issued.

Objectives of this evaluation included: a) assessing the effectiveness of this earlier intervention program on reducing criminal activity and rates of commitment to Youth Corrections, and b) identify promising local approaches to the new program.

The evaluation measured two-year post-sentencing recidivism of first-time probationers, comparing those sentenced during the first 6 months of 1996 versus 1999. Statewide (8 juvenile districts), 871 youth were selected in 1996 and 1095 youth in 1999. Offenses were obtained from court records. Commitments to Youth Corrections facilities (community placement and secure care facility) were examined for1996 versus 1999.

The researchers concluded: 1) effects of the new program on re-offense were modest, and reductions appeared to be related to sentencing less-frequent offenders to probation; 2) no statistical difference was noted pre- versus post-program in commitments to Youth Corrections, and 3) differences between local intervention approaches in the districts were slight. Numerous factors were discussed as possible influences on the findings including "it may still be too early for a clear decrease to be evident."

The second statewide evaluation is being conducted by the Social Research Institute under a grant from the Commission on Criminal and Juvenile Justice. This study seeks to answer three questions: 1) Does state supervision make a difference in recidivism rates?; 2) Which specific contractual programs work well? and 3) What are the cost benefits to state supervision? The study is designed to evaluate different programs in various districts. Thirty youth from each district who have been on or are on state supervision will be studied from each area. The evaluation is slated to be released in April 2004.

This paper presents a third evaluation of the impact of the Early Intervention Mandate. It differs from previous evaluations in that it addresses the impact of a specific program implemented by the 4<sup>th</sup> District Juvenile Court. Under the 1997 mandate, the Fourth District Juvenile Court was directed to create a local approach for programming under state supervision. Previous experience had shown that the additional services they were to provide should focus on drug use and educational deficiencies.

The district's judges and administrative personnel, through a competitive bid process, selected the Narconon drug rehabilitation methodology provided by a local not-for-profit group called NewLife. The Fourth District Court initiated their state supervision program in conjunction with NewLife in March 1998.

# **METHODOLOGY AND DESIGN:**

## Treatment Setting:

The NewLife program was based on materials developed by Narconon International, an organization utilizing a "manualized treatment" paradigm. Regardless of treatment setting, or intensity, treatment is delivered in a sequence outlined in 8 manual-based modules that constitute a comprehensive therapy. The first treatment phase is designed to handle the physical aspects of addiction. It utilizes a precise detoxification regimen incorporating exercise, low heat sauna, vitamin and mineral supplementation and other elements to reduce the body burden of drugs and drug metabolites associated with protracted substance abuse<sup>vii,viii</sup>. Reduction of drug cravings and restoration of physical health are also accomplished by addressing the nutritional imbalances frequently noted in drug abusers.

The detoxification phase is followed by a series of social education modules designed to improve individual abilities in the areas of communication, study skills, cognitive function and ethical decisions. Participants also study a non-religious moral code<sup>ix</sup>. These modules are delivered in a classroom setting but each youth progresses at their own rate based on successful completion of each program element. This program does not include pharmacologic treatment.

Under the 1997 State Supervision Mandate, study group juveniles were enrolled in the NewLife outpatient treatment center. This facility was licensed by Narconon International and contracted to deliver services by the 4<sup>th</sup> District Juvenile Court in Provo/Orem, Utah. The program ran six to seven days per week for five hours after school. The duration of the program was approximately 6 months, depending on each individual and any intervening justice actions.

The Early Intervention Mandate provides for a unique court-directed program where the youth caseload is managed directly by the juvenile court probation officers. In addition to standard delivery of the Narconon program modules, juvenile court probation officers also played a treatment provider role by monitoring case progress through intensive ongoing contact with each juvenile, increasing family participation in treatment services, creating written correction plans, and applying justice actions to any anti-social behavior that occurred during the course of program delivery. Youth lived at home, went to school, were brought to the facility by probation officers and picked up by parents or a responsible adult.

## Study Population:

The first 100 youth sentenced according to the new state supervision guidelines and enrolled into the Narconon program were automatically assigned to this study. There were no exclusionary criteria in the 4<sup>th</sup> District Juvenile Court—all youth sentenced into the new state supervision program were enrolled in the Narconon program. The decision to sentence into state supervision was made by 4<sup>th</sup> District Juvenile Court judges when the criminality of youth had not been reversed by prior probationary actions.

An historical comparison group was selected from 517 youths of record from the 4<sup>th</sup> District Juvenile Court between January 1, 1995 and December 31, 1996. The Utah Juvenile Court's 1997 sentencing paradigm was applied to ensure that the comparison group reflected similarities with respect to sentencing guidelines, age at sentencing and age at first offense.

### Data Sources:

Data collection for this study was authorized by the 4<sup>th</sup> District Juvenile Court. Data available for this study came from three sources: 1) the juvenile justice system's computerized database, made available by the Utah Juvenile Court Administration; 2) Utah state's computerized adult

criminal records database; and 3) Narconon program case folders. Court data was provided electronically in a single file from each database and included all data on record as of November 2003. The Narconon program case folder data was imported into the merged court records, and provided intervention start and end dates and whether or not the full program was completed.

## Data Analysis:

All study youth were assigned a unique study number for the purposes of linking records from different sources while protecting confidentiality. Youth enrolled on the Narconon program were separated into two groups—one group that completed the full program and a second group

that completed only a portion of the program. (Among those who did not complete, duration of treatment ranged from a week or less to several months.)

All criminal activities were analyzed by category: Total crime, an analysis that also includes status offenses (acts illegal for youth only, e.g., curfew and truancy),

TABLE 1 Criminality Summary					
			Historical		
	Incomplete	Complete	Comparison		
Total crime	$17.0\pm2.32$	$15.62\pm2.08$	$17.88\pm3.30$		
Drug crime	$3.24 \pm .63$	$3.53 \pm .74$	$1.75 \pm .51$		
Misdemeanor					
crime	$11.16 \pm 1.74$	$9.98 \pm 1.42$	$10.89 \pm 2.30$		
Felony crime	$1.92 \pm .55$	$1.34 \pm .53$	$2.87\pm.91$		

probation violations and other infractions; misdemeanors; felonies; and drug charges, a category that includes offenses such as possession, DWI, etc. that are directly drug-related.

Data was analyzed in two main ways. The first involved a quasi-experimental interrupted time series design where criminal activity was summed by quarter for two years prior to enrollment in the Narconon program and two years following completion of the program (or for time the youth remained in the juvenile system before turning eighteen). This analysis tabulated the number of juvenile offenses committed at 91-day quarterly intervals for two years before and two years after sentencing. Adult records were not included in this analysis.

A second analysis was undertaken to address the potential loss of data when a youth reaches 18 years and/or is moved into an adult justice system, as well as the possibility that any reduction in crime rate is confounded by placement in a secure setting. This analysis calculated total crime two years before and four years after intervention as a rate per year, with days spent in jail or locked up removed from the time calculation.

In this analysis, the numerator included all felonies and misdemeanors recorded in both the juvenile system and the adult database. Infractions were ignored. An additional analysis of total crime used a linear scale to weight the severity of crime by misdemeanor class and felony degree.

# **ANALYSES & FINDINGS:**

## Study Group Characteristics:

Of 100 youth enrolled in the intervention service provided by the Narconon NewLife program, 74 completed the full program; 26 did not. The demographic data for all groups in this study was generally similar and is described in Table 2. The youth were predominantly Caucasian males, with about 15 percent female and approximately 7 percent non-Caucasian.

TABLE 2 Demographics Summary					
	Complete (total number)	Incomplete (total number)	Comparison (total number)		
Count	74	26 2			
Ethnicity					
Caucasian	70	23	165		
Hispanic	4	2	13		
Black	0	0	1		
Other	0	1	10		
No Response	0	0	11		
Gender					
Male	62	22	172		
Female	12	4	28		

TABLE 3 Age Summary			
		Age at	
	Age at	First	
	Sentencing	Offense	
Narconon Complete	$16.8\pm0.9$	$13.6\pm2.2$	
Narconon Incomplete	$16.4\pm1.0$	$12.8\pm2.3$	
Historical Comparison	$15.7\pm1.6$	$14.3\pm1.8$	

TABLE 4 Criminality Summary					
	Incomplete	Complete	Historical Comparison		
Total crime	$17.0\pm2.32$	$15.62\pm2.08$	$17.88\pm3.30$		
Drug crime	$3.24\pm.63$	$3.53 \pm .74$	$1.75 \pm .51$		
Misdemeanor					
crime	$11.16 \pm 1.74$	$9.98 \pm 1.42$	$10.89 \pm 2.30$		
Felony crime	$1.92\pm.55$	$1.34 \pm .53$	$2.87 \pm .91$		

TABLE 5 Percent of Each Group Meeting Current   Sentencing Guideline Criteria							
	Complete	Incomplete	Total				
Secure Facilities							
Narconon	1.0	0.0	1.0				
Historical Comparison			1.0				
<b>Community Placement</b>							
Narconon	25.0	7.0	32.0				
Historical Comparison			10.6				
State Supervision	State Supervision						
Narconon	11.0	11.0	22.0				
Historical Comparison			44.7				
Probation							
Narconon	37.0	8.0	45.0				
Historical Comparison			43.7				

While overall comparable, there were some important differences between groups. As described in Table 3 juveniles who did not complete the Narconon program tended to be slightly younger at their age of first offense, and about the same age when sentenced. The historical comparison group was slightly older at their age of first offense and slightly younger when sentenced than those placed into the Narconon program.

There are also some differences in criminality as seen in Table 4. Those youth who completed the Narconon program had fewer total crimes, mostly in the numbers of misdemeanors, than did the other two groups. The comparison group had significantly fewer drug crimes but more felonies.

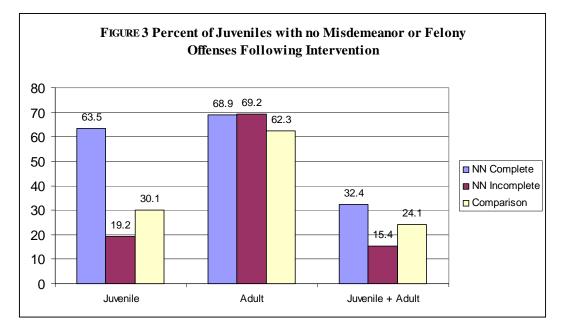
Utah Juvenile Court Administration simulated the 1997 sentencing guidelines paradigm to the historical comparison group. In this way all study youths had similar guidelines applied. Table 5 shows the percent of each youth from each group that fit into each available sentencing guideline. The Narconon group had significantly higher numbers of youths who met the Community Placement criteria but were mitigated down for placement into the Narconon program and a correspondingly lower number of youths meeting State Supervision guidelines than in the historical comparison group.

#### Recidivism Status:

Of main interest is the extent to which this intervention paradigm reduced recidivism. Of the youth who completed the program, 63.5 percent

remained completely misdemeanor and felony free during the remainder of their juvenile history. Based on a combined analysis of juvenile and adult records, 32.4 percent retained this crime-free state for four years post-treatment. Figure 3 compares the crime-free status for the different groups across the study period.

Irrespective of program completion, juveniles who did not remain completely crime-free showed a 77.7 percent reduction in criminal activity compared with a 46.7 percent reduction in the historical comparison group for the duration of their records in the Utah Juvenile Justice System.

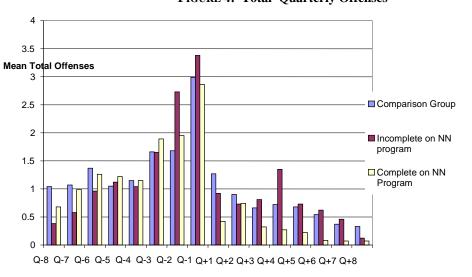


#### Time Series Analysis:

The following graph depicts the quarterly mean crimes of youth who entered the Narconon program for two years before and after the intervention.

Q-1 through Q-8 are quarters prior to intervention and Q+1 through Q+8 those quarters following intervention. Youth who reach the age of 18 are no longer tracked by the juvenile court. Table 6 shows the percent of youth remaining in the analysis, attrition from the data set is similar for each group (data not shown).

TABLE 6				
Percent Remaining in				
Study Group by Quarter				
Q+1 89.9%				
Q+2	81.8%			
Q+3	71.8%			
Q+4	64.7%			
Q+5	52.5%			
Q+6	44.9%			
Q+7	36.1%			
Q+8	29.9%			
Q+9	25.3%			



#### FIGURE 4: Total Quarterly Offenses

Two Years Before/After State Supervision by Quarter

Pre Treatment and Post Treatment Rate Analyses:

The purpose of these analyses is to address the possibility that youth were crime-free or committed fewer crimes because they had been placed in settings where the opportunity to commit offenses was restricted, e.g. a jail or other secure setting.

Placement data from court records for the three study groups were combined and analyzed, to evaluate the frequency of crime in various settings. Table 7 shows the results of this analysis. The total number of crimes committed in a placement type divided by the number of days in that placement gives an annual rate of crimes committed in each setting, an index of the "risk" for each placement.

PLACEMENT NAME	# CASES W/ Placement	Offenses/Year	
NONE		4.52	
AWOL (ESCAPE)	83	6.95	
DETENTION	397	12.56	
JAIL	26	0.29	
OBSERVATION & ASSESSMENT	92	1.11	
COMMUNITY PLACEMENT	214	1.84	
HOME DETENTION	267	3.46	
SECURE FACILITY	39	0.28	
SHELTER	7	0.00	
HOSPITAL	4	0.00	
TOTAL	1129	4.02	

TABLE 7
NUMBER OF OFFENSES COMMITTED, BY PLACEMENT SETTING

Opportunity to commit offenses was only significantly reduced on days when a juvenile was placed into jail, locked facilities, a shelter or a hospital.

A subsequent analysis (data not shown) verified that the crime-free status of each group was not a reflection of the fact that they had been placed in such settings.

### Placement Analysis:

A second analysis was undertaken in regard to the relationship between placement in secure settings (with reduced opportunity for offenses) and crime rate. This analysis also addressed the extent to which program completion reduced the need for placement in secure settings (one of the goals of the 1997 State Supervision Mandate).

At the time of this analysis, placement data was available for 98 of the 100 youth—73 who completed the program and 25 who did not. Due to differences in sentencing guidelines, this data was not analyzed for the comparison group. An interrupted time series analysis (Figure 5) revealed that program completions, who committed the least crime, also spent the least time in secure settings. Those who did not complete the Narconon program, who committed more crime,

spent more time in secure settings. Thus placement was further eliminated as an explanation for reduced recidivism. It was also apparent that the delivery of the complete Narconon program was achieving the reduction in placements that the court had hoped to see.

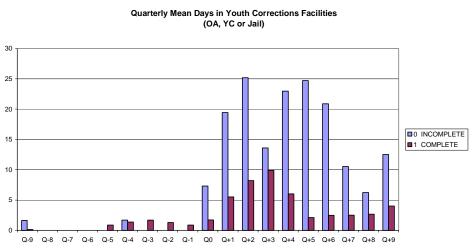


FIGURE 5 Corrections Placements: Program Completions vs. Non-Completions

### Cost Savings Potential:

An important measure of success in any justice program is the extent to which that intervention reduces society's burden in the form of costs. The state of Utah provided the following table of placement costs for each year of the study period.

Average Daily Cost Per Youth					
YR	Residential*	Detention	Work Camp	O & A	Secure Facilities
1998	\$72.26	\$127.37	\$92.78	\$151.78	\$148.93
1999	\$91.13	\$126.86	\$101.68	\$147.10	\$146.58
2000	\$109.64	\$109.05	\$86.31	\$125.14	\$140.58
2001	\$109.27	\$118.54	\$125.56	\$163.85	\$191.37
2002	\$108.79	\$148.09	\$134.90	\$199.72	\$169.65

TABLE 8

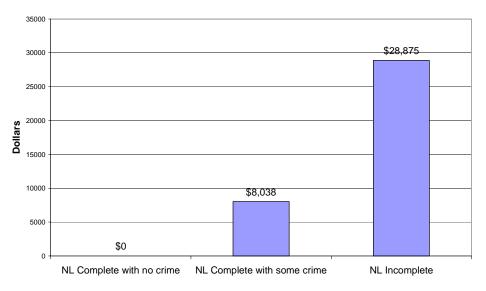
\*Average of all Residential Service Codes

Juveniles who had no additional crime incurred no additional placement costs. Youth who did not complete the program averaged 156 days in Youth Corrections Services over a two-year post-program study period when they were still likely to be in the juvenile system. At a 2002 average cost of \$185 per day, this amounts to a potential savings of \$28,875 per youth in placement costs alone when future crime was truly prevented.

This analysis does not include other costs, including costs of probation officers, court fees, the cost of the crime itself, and other considerable societal costs resulting from acts of crime.

A portion of youth who completed the Narconon program were involved in additional, but reduced, crime compared with those who did not complete the full program. These youth averaged 43 days in Youth Corrections services amounting to a potential savings of \$20,837 per youth. Data was not available to compare the average time juveniles in the Fourth District spent in such services prior to implementation of the new guidelines.

#### FIGURE 6



#### Estimated Cost per Youth of Youth Corrections Services for Two Years Following Intervention

#### **DISCUSSION & CONCLUSIONS:**

#### **Elements of Effective Programs**

Facing enormous financial and social burdens from drug-related crime, including the fact that more than half of prisoners are drug offenders<sup>x</sup>, states are increasingly seeking to identify effective prevention and treatment programs. Programs for juveniles are perhaps the most crucial; if successful, they can alter life patterns that might otherwise lead to greatly reduced ability to contribute to society, if not to career criminality.

While scholars in the late 1970s had concluded that "nothing worked" in juvenile corrections, in 1992 Mark Lipsey conducted a meta-analysis of more than 400 evaluations of juvenile programs and reported an average 10 percent improvement in recidivism rates for all programs evaluated. Such studies by Lipsey and others have identified components of programs that exceeded the average improvement.

The following were found to be components of less effective programs:

- Treatment provided in institutions or Boot Camps<sup>xi</sup>
- Parole, supervised probation, diversion (after youths attain multiple arrests)<sup>xiv</sup>.
- Counseling (group, family or individual)<sup>iii</sup>.
- Deterrence including "shock incarceration"<sup>iii</sup>.
- Treatment provided by the researcher or where the researcher influenced the treatment, in which case effects could not be replicated in practical settings<sup>iii</sup>.

The following were found to be components of more effective programs:

- Community based programs run by private providersError! Bookmark not defined.
- Longer duration and frequency of treatmentError! Bookmark not defined.,<sup>iii</sup>
- More structured and focused programs<sup>xiv</sup>, <sup>iii</sup>
- Skill-oriented, multimodal treatment<sup>xiv</sup>, <sup>iii</sup>
- Cognitive-behavioral treatments<sup>xii</sup>.
- $\bullet$  Treatment that was more sociological and less  $\mathsf{psychological}^{\mathsf{xiii},\,\mathsf{iii}}$

## Goals of Treatment and Intervention

In order to make further discoveries regarding the components of effective programs, it is useful to examine the ideal outcome from a treatment or intervention program. While reducing recidivism is an accepted and valid measure from an administrative perspective, it is possible that there is a broader measure of rehabilitation.

In many respects, the concept of "self-governance" is more aligned to the goals of the justice system, and to the best interests of society. Individuals who are able to make their own decisions, and to be responsible for their own actions, are net contributors to society.

Figure 7 depicts some of the characteristics of self-governance, and the progressive involvement of the justice system when individuals repeatedly fail to control their own actions.

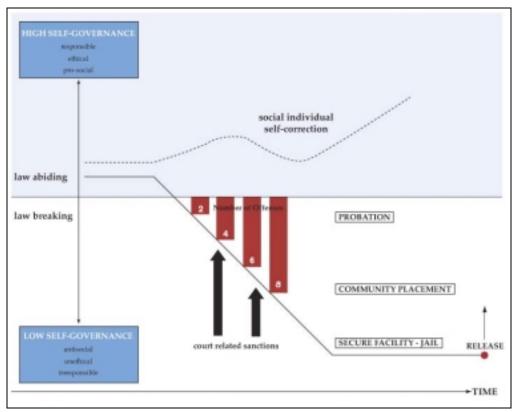


FIGURE 7 Characteristics of Self-Governance

The justice system is concerned solely with those individuals who are not accountable for their actions, and who cannot restrain themselves from acts that are destructive to themselves or others. It is forced to assume responsibility for these individuals for the sake of general safety.

In some cases, punishment—at whatever level an offense merits—can awaken a desire for selfgovernance, whether to prevent future loss of liberty or because a basic goodness has been shocked into life. Unfortunately, this is not the norm.

While incarceration, or other sanctions, might bring an individual to a state where he or she lives in fear of the consequences of another offense, this is far short of self-governance. It is not an indication that the individual is now prepared to be a contributing member of society.

The various components of the Narconon program are designed to address the question of selfgovernance. This begins with detoxification, intended to give the participant control over the physical aspects of addiction (i.e., drug cravings) and continues through the other modules. Basic literacy and communication skills are essential for self-governance, as is a personal understanding of right and wrong behavior. These matters are addressed by the Narconon program.

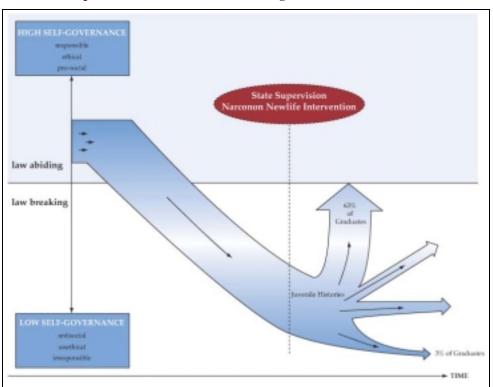


FIGURE 8 Impact of the Narconon NewLife Program on Self-Governance

The NewLife program also involved a number of components identified as effective by Lipsey et al. It was a community-based program with the Fourth District Juvenile Court sharing in aspects of the intervention. The program was of long duration and frequency, with multimodal treatment as outlined a series of delivery manuals or "courses" completed by each participant. It emphasized skills that could enable participants to improve their interaction in their own environments (school, family, friends).

Program completion was associated with a reduction in crime well above the 10 percent average identified by Lipsey. Seventy-four of the 100 juveniles completed the intervention, with 63 percent of these completions committing no misdemeanors or felonies during the remainder of their juvenile history (100 percent reduction). Nearly a third of the completions sustained this 100 percent reduction for four years following the program.

By a number of different measures, the combination of completing the Narconon program within the court system appears to yield consistently better results than court-services alone. The assumption that youth who did not complete were inherently less stable and thus more likely to recidivate is mitigated by the fact that reduced crime was seen even in this sub-group. As well, court services without the adjunct treatment intervention appear to have a positive effect. These are encouraging data given the many factors that influence whether or not an illegal act gets found out and/or recorded by the courts. That so many youths who completed the Narconon program remained misdemeanor and felony free during the remainder of their adolescence is very encouraging. It is hoped that other measures such as completion of high school and higher education degrees as well as employment and earnings status as adults could be evaluated in future work. Presumably youths who can be returned to a crime-free lifestyle as youths have a greater opportunity to focus on academics and living their lives therefore, such outcome measures would be expected to improve in the group completing treatment. Further, many of the skills learned in this program could be expected to directly address and improve education and employment-related outcomes.

The similarity between the number of crime-free study subjects during their adult years is most likely a reflection of maturation commonly reported during these years. However, it is noted that just under half the youths who completed the Narconon program and remained crime-free as youths did resume some criminal activity as adults. It was not possible to examine whether the measured resumption of crime in the adult interval was a reflection of re-entry into unstable family or community situations, gang contact, or other antisocial influences along with cessation of court supervision. It may be that additional preventive services or programs are necessary to ensure a stable transition into self-governing adulthood. Therefore, this is another area that should be addressed in future evaluations.

The attrition of youth from the Juvenile Justice System compromises the validity of posttreatment analyses based on juvenile court records. Addition of a follow-up survey that directly assesses the status of each youth in each group would help verify these results. Further, the Fourth District Juvenile Court could evaluate the overall change in use of Youth Corrections services to determine whether this intervention scheme met the 5 percent reduction goal. Given these encouraging results, the authors feel it is important to complete a prospective study where direct information from youths could be obtained that will more directly answer "what works?". A prospective study of the full Narconon NewLife program would also permit assignment of youths to alternate programs within the Fourth District as a comparison group.

From every perspective–whether government, the crime victim, society at large, or even the juvenile offender—rehabilitation offers greater long-term benefits than punishment alone. Earlier research has suggested that rehabilitative programs can reduce recidivism, an observation confirmed by the Narconon/Fourth District partnership. It is in the interest of all to implement more such programs and to further evaluate their impact.

Contact, Fourth District Juvenile Court:

Kimbal Bird, Chief of Probation State of Utah Fourth District Juvenile Court 2021 South State Provo, UT 84606 801-354-7218 kimbalb@email.utcourts.gov

#### References

<sup>i</sup> National Governors Association, Center for Best Practices, Issue Brief, October 11, 2002.

<sup>ii</sup> 1995 Services Resource Outcome Study (SROS), US National Institute on Drug Abuse.

<sup>iii</sup> Lipsey MW. Juvenile delinquency treatment: A meta-analytic inquiry into the variability of effects. In: Cook TD, Cooper H, Cordray DS, Hartmann h, Hedges LV, Light RJ, Louis TA and Mosteller F (Eds). Meta Analysis for Explanation: A Casebook. NY: Russell Sage Foundation, 1992.

<sup>iv</sup> Columbia University for the National Center on Addiction and Substance Abuse. The Impact of Substance Abuse on State Budgets, 2001 <u>www.casacolumbia.org</u>

<sup>v</sup> Minutes of the Juvenile Justice Task Force, June 20, 1997.

<sup>vi</sup> Van Vleet RK, Davis MJ, Barusch A, DeWitt J, Brynes EC. Impact of an Early Intervention Mandate: The Juvenile Sentencing Guidelines and Intermediate Sanctions in Utah Final Report. National Institute of Justice. Sept 22, 2001, Pg 35.

<sup>vii</sup> Schnare DW, Denk G, Shields M, and Brunton S. Evaluation of a regiment for fat stored xenobiotics. *Medical Hypothesis* 1982; 9:265-282.

<sup>viii</sup> Shields M, Beckmann S, Tennent F, and Wisner RM. Reduction of drug residues: Applications in drug rehabilitation. Presented at the 123<sup>rd</sup> Annual Meeting of the American Public Health Association.

<sup>ix</sup> Beckmann S Narconon: An overview of the drug rehabilitation program. Narconon International, 1995.

<sup>x</sup> Federal Bureau of Prisons: Quick Facts. http://www.bop.gov/fact0598.html

<sup>xi</sup> Greenwood PW. Responding to Juvenile Crime: Lessons Learned. *The Juvenile Court* 6(3) 75-85, 1996.

<sup>xii</sup> Lipsey MW, Chapman GL, Landenberger NA. Cognitive-behavioral programs for offenders. *Annals of the American Academy of Political and Social Science* 578(November): 144-157, 2001.

<sup>xiii</sup> Andrews DA et al., "Does Correctional Treatment Work? A clinically relevant and psychologically informed meta-analysis". *Criminology* 369(377) 384-86, 1990.